



## Present Day



- Population: 167,000
- Median Age: 29
- College Degree or Higher: 52%
- Home to CSU: 30,000
   Students & 4,000 Staff
- Vibrant Downtown
- Top Place to Live, Retire, or Start a Business



## Vision, Mission, Values

## VISION


To provide world-class municipal services through operational excellence and a culture of innovation.

## MISSION

Exceptional service for an exceptional community.

#### VALUES

- COLLABORATION
- EXCELLENCE
- INTEGRITY
- OUTSTANDING SERVICE
- SAFETY AND WELLBEING
- STEWARDSHIP





## Mayor & City Council Members



Wade Troxell Mayor



Gerry Horak Mayor Pro Tem, District 6



Bob Overbeck District 1



Ray Martinez District 2



Ken Summers District 3



Kristin Stephens District 4



Ross Cunniff District 5



## **Council Meetings Schedule**

## Tuesdays, 6 p.m. at City Hall

- 1<sup>st</sup> and 3<sup>rd</sup> Tuesdays Regular Meeting
- 2<sup>nd</sup> and 4<sup>th</sup> Tuesdays Work Sessions
- 5<sup>th</sup> Tuesday Free Day

Regular Council M	nents → city clerk cil Agendas and Related eetings are scheduled the first and third Tuesdays of		
Regular Council M	-		
Regular Council M	-		
	ceutigs are scheduled the first and third Tuesdays of (		are hald in the
	at City Hall West, 300 Laporte Avenue.	acti monti and start at o p.m. meetings i	are neid in the
Receive notificat	tions when this page is updated!		
0	man and an and		
OUNCII CO     Mail Packe	prrespondence:		
Read-Befor			
E Hedd Deroi			
-	ings		
Past Meet	Ings Meeting Type	Meeting Docs	Videos
Past Meet	•	Meeting Docs	Videos Video 1 @
Past Meet Meeting Date March 27, 2018	Meeting Type Council Work session Council Regular meeting	View Agenda Items View Agenda Items	Video 1 🧭
Past Meet Meeting Date March 27, 2018	Meeting Type           • Council Work session           • Council Regular meeting           • Electric Utility Enterprise Board	View Agenda Items	Video 1 🧭
March 20, 2018	Meeting Type  Council Work session  Council Regular meeting Electric Utility Enterprise Board Urban Renewal Authority	View Agenda Items View Agenda Items	
Past Meet Meeting Date March 27, 2018 March 20, 2018	Meeting Type Council Work session Council Regular meeting	View Agenda Items View Agenda Items	Video 1
Past Meet Meeting Date March 27, 2018	Meeting Type           • Council Work session           • Council Regular meeting           • Electric Utility Enterprise Board	View Agenda Items View Agenda Items	Video 1 🕑



- Broadband
- Water storage
- City Plan Update
- FoCo Creates Cultural Master Plan
- Keep Fort Collins Great tax expiration
- Train Horn Noise



#### Form of Government: Council Appointed/Direct Reports



Darin Atteberry City Manager




Kathleen Lane Municipal Judge

(Runs Municipal Court)



Carrie Daggett *City Attorney* (Legal Services to the City)



Fort Collins

## World Class Organization

#### **Full Service City**

- Approx. 2,000 FTEs
- Police Services
- Parks
- Transportation
- Recreation
- Planning & Development Review
- Utilities
- Communications
- Neighborhood Services
- Environmental, Economic, and Social Sustainability



## Unique Attributes





# Culture of Innovation



- Partnerships
- City as a Platform
- Industry Clusters
- Sustainability Service Area
- Dashboard



# Bikes Bikes Bikes

- Platinum Level City
- Safe Routes to School
- Open Streets
- Dedicated funding
- Bicycle Masterplan






## Natural Areas









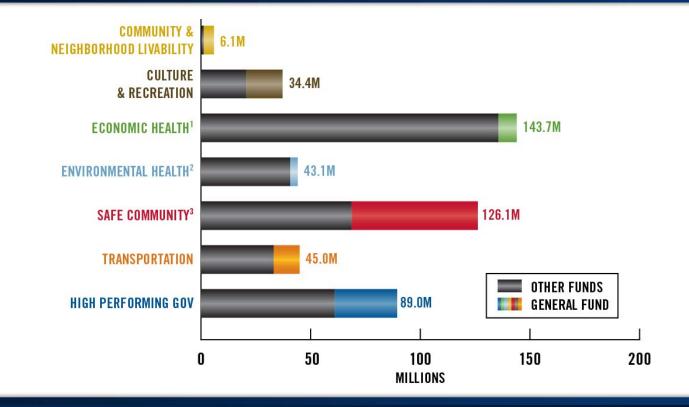








#### TOTAL ALLOCATION BY OUTCOME - \$536.4M GENERAL FUND & OTHER FUNDS - 2016



City of

Collins



## Budgeting for Outcomes





Fort Collins

## Public Engagement

#### City of Fort Collins - Government

Published by Mayan Smith [?] · 4 June 2016 · 🔅

Let us show YOU the money! Tell us how you would like your tax dollars spent with our new budget tool.



A Balancing Act || City of Fort Collins If you have ever wanted to have a say in how your tax dollars are spent, this is your chance!

FCGOV.COM

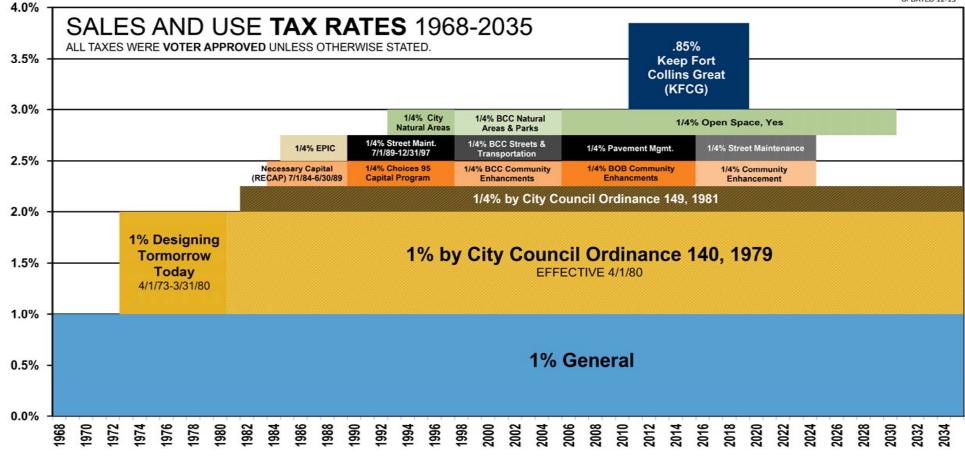
## **INFORM/CONSULT**

## Make Your Own City Budget

Ver	have a surplus.	
180		
	\$10.0m	
Where the Money Goes	Spending	
	Neighborhood Livability & Social Health: \$5.5m	•
	Culture & Recreation: \$39.6m	•
	Economic Health: \$121.8m	•
	Environmental Health: \$57.9m	•
	Safe Community: \$77.6m	•
	Transportation: \$60.8m	•
	High Performing Government: \$103.5m	6

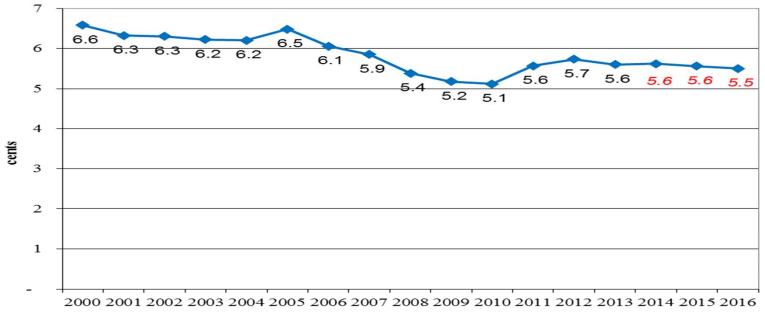
Fort Collins

UPDATED 12-15










<sup>2014-16</sup> Estimated

## Focused on the Future



Fort Collins







- Poudre School District
- CSU
- Poudre Fire Authority
- Poudre river Library District
- Downtown Development Authority
- Downtown Business Association





## Public Engagement

- Boards and Commissions
- Website/Subscriptions
- City Works Program
- Community Dashboard
- Facebook
- Twitter
- Instagram
- YouTube

