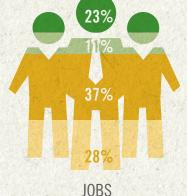
LARIMER COUNTY LABOR FORCE STUDY 2014: A Snapshot

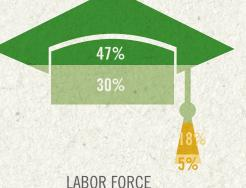


UNEMPLOYMENT RATE AVERAGE » 2004-2014 5.4% LARIMER COUNTY 6.6% STATEWIDE 6-8% NATIONAL 13% 14% 12% **AGE DISTRIBUTION »** ▲ SENIORS (65+) 39% 38% 40% EXPERIENCED WORKING AGE (35-64) ▲ YOUNG ADULTS (20-34) 25% 21% 22% YOUTH (0-19) 24% 27% LARIMER COUNTY COLORADO UNITED STATES 37,558 44,643 LABOR FORCE PARTICIPATION RATE 78,966 WORKERS WHO LARIMER COUNTY % of Total Civilian Labor Force » 2012 COMMUTE TO JOBS IN RESIDENTS COMMUTING WORKERS LARIMER COUNTY TO EXTERNAL JOBS WHO RESIDE IN LARIMER 67.9% COUNTY 116,524 123,609 EMPLOYED PEOPLE WORKED IN EMPLOYED PEOPLE LIVED IN LARIMER COUNTY LARIMER COUNTY **EDUCATIONAL ATTAINMENT »** 38% 29% 45% BACHELOR OR HIGHER SOME COLLEGE 29% 31% ▲ HIGH SCHOOL OR EQUIVALENT 32% 28% LESS THAN HIGH SCHOOL 22% 18% 14% 5% LARIMER COUNTY COLORADO UNITED STATES 23% **COMPARISON: JOBS VS EDUCATION »** Comparison of job educational

requirements

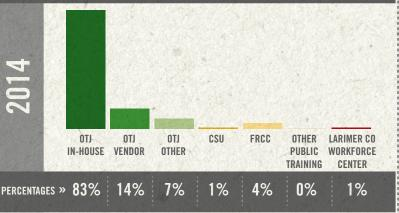
- ▲ BACHELOR OR HIGHER
- ▲ SOME COLLEGE
- HIGH SCHOOL OR EQUIVALENT
- LESS THAN HIGH SCHOOL





TRAINING & JOB VACANCY

SOURCES OF EMPLOYMENT TRAINING »



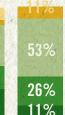
LENGTH OF JOB VACANCY »

11%

37%

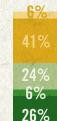
21%

26%















14%

SALES/ ADMINISTATIVE MARKETING

44%





< 2 WEEKS

2-4 WEEKS

1-3 MONTHS

> 3 MONTHS

TOP 5 OCCUPATIONS

RAPIDLY INCREASING DEMAND (% JOB GROWTH) »



FILLING MACHINE **OPERATORS**

FURNITURE

\$14.15



CONTROLLED MACHINE **OPERATORS**



ASSESSORS OF REAL ESTATE



TAX **PREPARERS**

AGRICULTURAL

MANAGERS

\$11.17



LODGING MANAGERS

TRAVEL

AGENTS

FASTEST DECLINING JOB FIELDS »

MEDIAN Hourly Earnings







\$12.17



\$16.64





\$12.46

TOP 5 INDUSTRIES

LARGEST AMOUNT OF WORKERS »



LIMITED SERVICE **EATING PLACES**



LOCAL EXCLUDING HOSPITALS



GOVERNMENT **EDUCATION &**



FULL-SERVICE RESTAURANTS



EDUCATION & HOSPITALS (LOCAL GOVERNMENT)



HOSPITALS (STATE **GOVERNMENT)**

\$14,654

§63.942

\$19.261

\$44.194

\$44.615

FASTEST GROWING JOB FIELDS »



EDUCATION AND HOSPITALS (LOCAL GOVERNMENT)



FULL-SERVICE RESTAURANTS



BUSINESS **SUPPORT** SERVICES



EDUCATION & HOSPITALS (STATE GOVERNMENT)



MEDICAL & SURGICAL HOSPITALS (PRIVATE)

\$44.194

\$19,261

\$31,115

\$44,615

§62,183

EARNINGS Per Worker

TOP 10 FIELDS OF STUDY AT REGIONAL INSTITUTIONS

- 1. Business/Commerce, General
- 2. Liberal Arts & Sciences/Liberal Studies
- 3. Nursing/Patient Care Assistant/Aide
- 4. EMT/Paramedic
- 5. Kinesiology and Exercise Science
- 6. Business Admin./Mgmt., General
- 7. Psychology, General
- 8. Registered Nursing/Registered Nurse
- 9. Speech Communication and Rhetoric
- 10. Multi-/Interdisciplinary Studies, Other